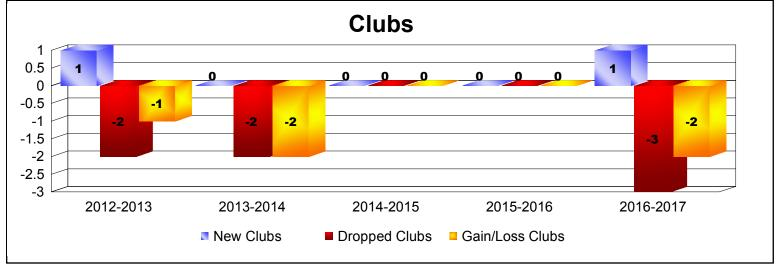
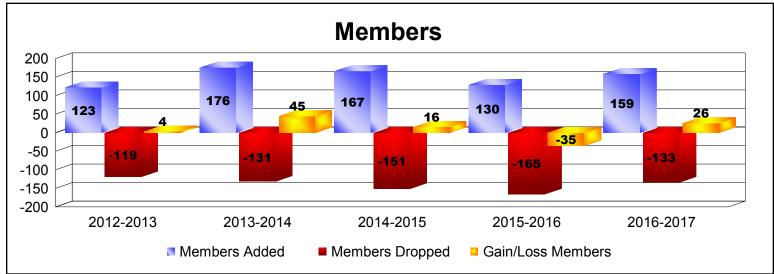
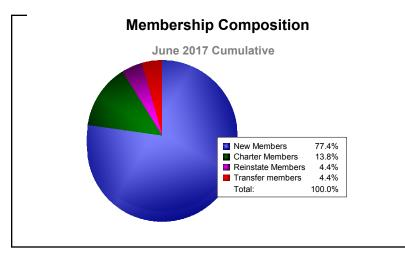
District A 1

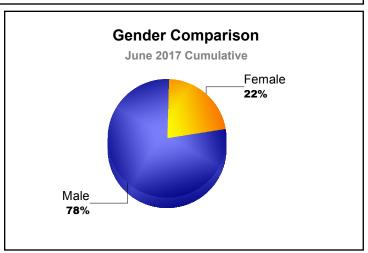
As of June 2017 Cumulative

Year	New Clubs	Dropped Clubs	Gain/ Loss Clubs	New Members	Charter Members	Reinstate Members	Transfer Members	Total Member Added	Total Members Dropped	Gain/ Loss Members
2012-2013	1	-2	-1	83	23	3	14	123	-119	4
2013-2014	0	-2	-2	158	0	1	17	176	-131	45
2014-2015	0	0	0	115	0	41	11	167	-151	16
2015-2016	0	0	0	112	2	4	12	130	-165	-35
2016-2017	1	-3	-2	123	22	7	7	159	-133	26
Average	0	-1	-1	118	9	11	12	151	-140	11









MBR0065 Page 1 of 1 7/21/2017 12:53:03PM